## Pebble Start Up


## How to care for your new Pebble Interior

The pool is full when the water reaches the middle of the waterline tile, then you can add chemicals and turn on your equipment.

Step 01

**First things first** 


Turn on your equipment and make sure everything is running smoothly.



Step 02

Next we add the chemicals

Add 2 gallons of Chlorine and 1 gallon of Muriatic Acid evenly to the pool, avoid directly dumping on steps or benches/seats.



Step 03


## Getting debris out of the pool

It's completely normal for debris to come out of the returns/pop up heads, use a pool net to get debris out/brush dirt towards main drain.

Step 04

## Running equipment & brushing the pool

Run the pump on your normal schedule and brush the pool at least once a week.



- Do not use Wheeled Vacuums for 4 weeks.
- Do not use Salt System for 4 weeks.
- Do not use Heater for 4 weeks.
- Keep chemicals maintained(chemical mistreatment not covered under warranty).
- Organic & Non-organic stains not covered under warranty.